

# Automated Sample Preparation for NMR and LCMS Analysis

Speed up your analysis with our automated NMR and LCMS sample preparation solution.



# **Designed for your processes**

Zinsser Analytic's passion is to create automated solutions addressing your workflow challenges. A major pharmaceutical company approached us, leading to the development of an automated sample preparation solution for NMR and LCMS analysis.

- ✓ High Throughput of Preparation of Samples
- ✓ High Dosage Precision
- ✓ Reliable Results

- ✓ Customized Software Interface
- ✓ Improved Reproducibility





## HARDWARE DESIGN

1 Customized tips with holding down clamp for NMR tubes.	
2 2D Barcode reader for vials with 270° rotation.	
3 Balance with housing.	
4 Ioniser.	
5 Source racks: Either 2 mL input vials and screw caps with septum OR deepwe	ll plates.
6 Microtiter plates for LCMS analysis.	
7 Evaporation manifold.	
8 Adjustment station for positioning check of tips.	
9 Precision syringe pumps.	
10 NMR tube racks, 2 mL HPLC vial racks with caps and septum and microtiter p samples after analysis.	lates for recovery of desired
11 NMR tube racks with caps and POM balls for recovery or disposal after analys	is.
12 POM ball adapter for setting of POM balls and customized tip with holding do	own clamp for NMR tubes.
13 Gripper for racks.	
14 NMR cap with POM ball removal station.	
15 2D Barcode reader for racks.	

## PERFORM DIFFERENT PROCESSES

Different processes of sample preparation from 2 mL input vials, microtiter plates (MTP) or deepwell plates (DWP) can be completed with this system; three different solvents can be used at the same time for sample preparation. A restart option within every process step is included, which can begin the process anew starting from the aborted step.

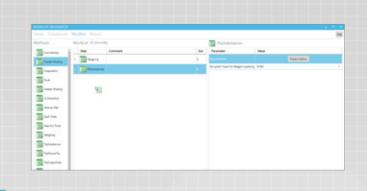
#### Following processes were customized:

Process A	Process B
<ul> <li>2 mL sample vials with septum</li> </ul>	MTPs or DWPs are provided with samples.
<ul> <li>and 2 - 10 mg sample are provided.</li> <li>Read barcode and obtain tare information from database OR corresponding file.</li> </ul>	<ul> <li>For DWP either dissolve in 700 µL solvent OR a volume regarding the corresponding initial weight.</li> </ul>
<ul> <li>Add 500 – 1000 µL solvent after calculating correct volume (from database information).</li> </ul>	• Aspirate and dispense multiple times for dissolution.
Shaking for dissolution.	
Ļ	
• Transfer 200 µL in NMR tube (4' or 7' tubes possil	ble).
• Optional: press POM ball in cap of NMR tube.	
- Pipette 10 - 50 $\mu L$ in MTP and evaporate solvent v	with $N_2$ stream. A throughput of 250 to 200 samples a
• Add 0 – 250 µL DMSO to MTP for LCMS.	250 to 300 samples a day is achievable with
Aspirate and dispense multiple times for dissolution	a preparation time of on. a maximum <b>180 seconds</b>
	per sample.
RECOVERY	
• Rack with NMR tubes and rack with 2 mL vials.	
• Use recovery method: read from database which	NMR tubes should be recovered.
• Remove cap and POM ball.	
• Pipette sample through septum in new vial.	

• Partly used racks should be reused (saving free positions within database).

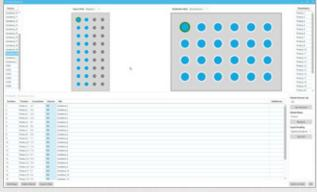
## SOFTWARE SOLUTION FOR YOUR SPECIFIC PROCESS

Every process step is designed modularly. Therefore a variety of processes, using differing powders, chemicals and solvents, may be completed. The customized sequential arrangement of the process is composed with a specified MS Excel® file or our Worklist-Generator which is then executed with our WinLissy®-software. With the Worklist-Generator you can create individual processes with many adjustable parameters for sub steps.



#### Worklist Generator

Drag and drop the needed methods to the desired positions of the worklist.

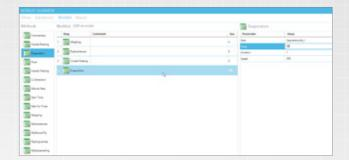


Input the desired time or anything the method

requires, while you are defining the process.

#### **Pipetting Editor**

For pipetting steps, the Pipetting-Editor is opened for the definition of racks and number of pipetting steps. Every filled position is indicated blue and the selected positions are highlighted green.



# 

**Method Definition** 



#### WinLissy<sup>®</sup>-Software

With our WinLissy<sup>®</sup>-software every prepared worklist of the Worklist-Generator is executable. Communication with customer specific databases or LIMS is easily conceivable.

### **GENERAL CONTACT**

Denver

#### **EMEA**

Zinsser Analytic GmbH Schwalbacher Str. 62 65760 Eschborn Germany

Gardner

Tel: +49 6196 58693 0 Fax: +49 6196 58693 80 info.zinsser-analytic@gardnerdenver.com

#### AMERICAS

Zinsser NA, Inc. 19145 Parthenia Street Suite C Northridge, CA 91324 USA

Tel: +1 818 341 2906 Fax: +1 818 341 2927 info@zinsserna.com

#### HEADQUARTERS

Gardner Denver Thomas GmbH Livry-Gargan-Str. 10 82256 Fürstenfeldbruck Germany

Tel: +49 8141 2280 0 Fax: +49 8141 8892136 thomas.de@gardnerdenver.com

Please check out all our brands for your mission-critical flow control technologies:







by Gardner Denver

Syringe Pumps www.tricontinent.com Labautomation www.zinsser-analytic.com ILS

Syringes www.microsyringes.com

OEM Pumps www.gd-thomas.com

Vacuum Pumps & Systems www.welchvacuum.com Syringe Pumps



© Gardner Denver Thomas GmbH. All rights reserved. 1300005-20 10/2018